2 Tonne Front Tip

KEY FEATURES & BENEFITS - MACH2020



The Thwaites 2 Tonne Front Tip, Stage V dumper is manufactured with contractors and hirers in mind - ensuring operator safety, reducing risk on site and improving performance. Powered by an 18.1 kW 3-cylinder Yanmar engine, delivering 107 Nm max torque for optimum traction and control. This machine is driven by a Manual transmission.

Thwaites 2 Tonne machines are available in a range of configurations to suit your needs including:

- > Power Swivel Skip
- > Hi Swivel Skip

Robust and reliable, this machine has a fully welded 5mm steel plate skip with reinforced box section fitted to minimise skip damage.

Each dumper is supplied as standard with a Spring Activated Hydraulic Release (SAHR) Handbrake, ROPS frame and towing bracket. LED beacons, road lighting and a reverse alarm can all be fitted as optional

Easy to service and maintain with market leading residuals.

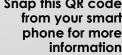
Safe, compliant and competitive.



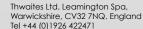


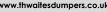
Snap this QR code from your smart phone for more













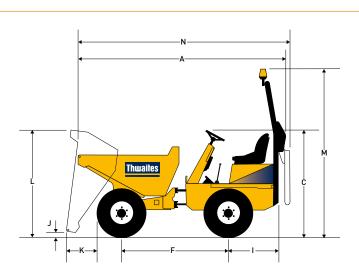


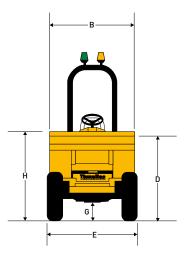




2 Tonne Front Tip

DIMENSIONS & SPECIFICATIONS - MACH2020





	(mm)
Α	3604
В	1490
С	1926
D	1346
E	1488
F	1850
G	282
<u>H</u>	1431
<u> </u>	1042
J	278
K	594
L	2001
M	3053
N	3768

Weight	Unladen Shipping	1950 kg 1858 kg
Capacities	Max safe load Heaped	2000 kg 1240 litres
	Struck Water	970 litres 850 litres

Engine

- Yanmar 3TNV88-BWWA, water-cooled, 3-cylinder water cooled direct-injection diesel
- Power 18.1 kW/24.3 bhp at 2000 rpm
- > Torque 107 Nm (78.9 lbf ft)

Noise Levels

> Operator's ear 84 LpA / airborne level 101 LwA

Transmission

- > Heavy-duty gearbox, three forward, one reverse gears
- > Heavy duty clutch and transfer reduction box

Speeds	1	3.4 km/h (2.1 mph)	
	2	7.9 km/h (4.9 mph)	
	3	14.5 km/h (9.0 mph)	
	Reverse	3.8 km/h (2.36 mph)	

Brakes and Axles

- > Totally enclosed multiplate oil-immersed discs mounted on rear axle & auto wear adjustment
- > Hand operated parking brake (SAHR)

Kinglink Chassis

Constructed from folded steel plate, with three point Kinglink giving articulation and oscillation for better stability, traction and safety on site

Skip

- > Hydraulically operated, 5 mm steel plate all round
- > Skip mouth & sides reinforced with box sections

Seating & Controls

- > Adjustable suspension seat with high-vis seat belt
- > LED warning lights for all critical functions

Service Access

- > Lockable engine cover for ground level service points
- Diesel and hydraulic tanks positioned low permitting access to the filler caps

Electrics

> Wiring harness contained within conduits and all electrical components water resistant to IP65/67 standards.

Steering and Hydraulics

- > Hydraulic power steering
- > Return line filtration for all services
- > Hydraulic test point fitted as standard

Tank Capacities	Fuel Hydraulic	24.5 litres 25.0 litres
Turning Circle	7.5m	

Standard Equipment

- > LED Beacons
- Towing bracket
- > Reverse alarm

Optional Equipment

- > Full LED road lighting Incl. DRL (Daylight Running Lights)
- > Road mirrors
- Wheel nut indicator
- Sand tyres





